

500 South Oak Way Green Park

Reading RG2 6AD

21,112-44,029 sq ft fully fitted offices in HQ building to let

Work, but better.





Self-contained **HQ** building



Fully fitted office space



Building exterior onto South Oak Way

Natural environment



green space





500 South Oak Way offers 11,056-44,029 sq ft of fully fitted workspace over second and third floors with an option to take whole building creating a self-contained HQ building.

Set within the campus environment of Green Park – occupiers have unrivalled access to onsite amenities and open green spaces.



Diverse onsite amenities

500 South Oak Way





Other onsite amenities include:



Sports court



Nuffield Gym on site



Table tennis



4 x Tesla superchargers



Bike friendly with dedicated routes




Herb garden

Take it all in.

Green Park defines the meaning of work / life balance. Offering unrivalled onsite amenities, a year round events programme and 195 acres of landscaped grounds offer occupiers a range of spaces to relax and recharge.






The Building

All set.

The available floors have been fitted out to a high specification – offering fully furnished space ready for immediate occupation.

The floors feature breakout spaces and kitchen facilities, whilst the building also has an onsite café.





Meeting room / Boardroom



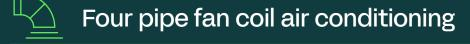


Summary specification









Raised floors

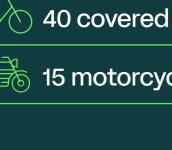
2.8m floor to ceiling height

Onsite shower facilities


172 car parking spaces

40 covered cycle spaces

5 15 motorcycle spaces



3rd Floor Office



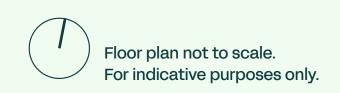
500 South Oak Way

Space Plans

Ready to work.

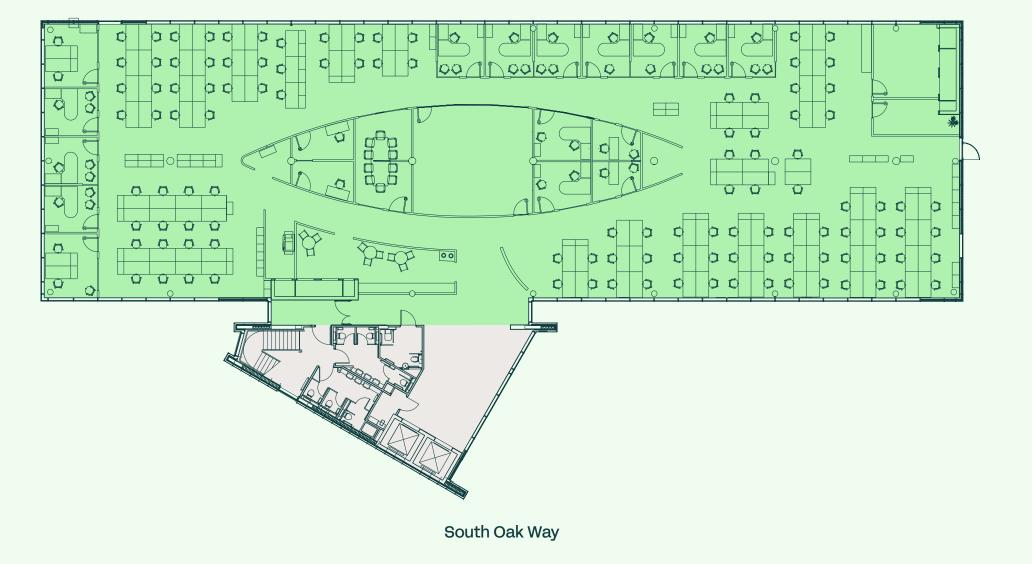
Spaces that offer a flexible work environment – with meeting room, breakout areas and teapoints.

Floor	sq ft	sq m
Third	11,056	1,027
Second	11,056	1,027
First	10,900	1,013
Ground	11,017	1,024
Total	44,029	4,091



Office Core

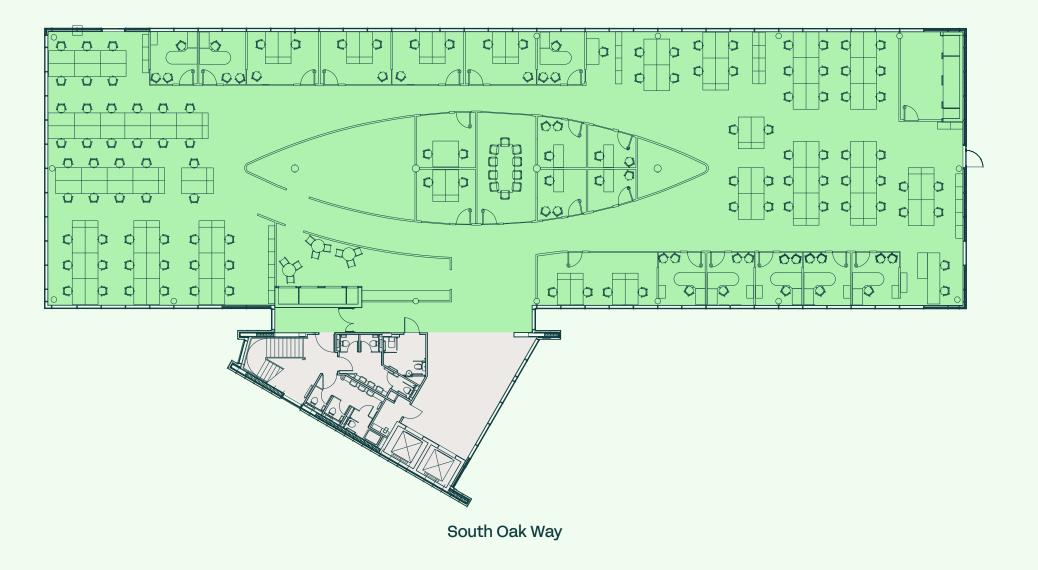
2rd floor – existing fit out plan



11,056 sq ft / 1,027 sq m

Open plan desks	111
Single person office	14
2 person office	2
Hot office	2
10 person meeting room	1
Break out area	1
Teapoint	1
Total floor occupancy	131

3rd floor - existing fit out plan



11,056 sq ft / 1,027 sq m

	_
Open plan desks	9:
Single person office	10
2 person office	(
4 person office	:
10 person meeting room	:
Phone pods	2
Break out area	:
Teapoint	:
Total floor occupancy	119

Location / Amenities

All in reach.

Green Park and the immediate surrounding area provide occupiers with a diverse amenity mix, morning, noon or night.





itsu



Nando's



Green Park amenities

Food & Drink

- Perk Cafe
- 2 Byte Café
- 3 WOLF Italian Street Food
- 4 Zest
- 5 YUM (Your Ultimate Meals)

Fitness, Health and wellbeing

- 6 Trim Trail
- Multipurpose Sports Court
- 8 Rowing Boats
- 9 Nuffield Health
- 10 Optimal Align Chiropractors
- 11 Olive Tree Dental

Transport

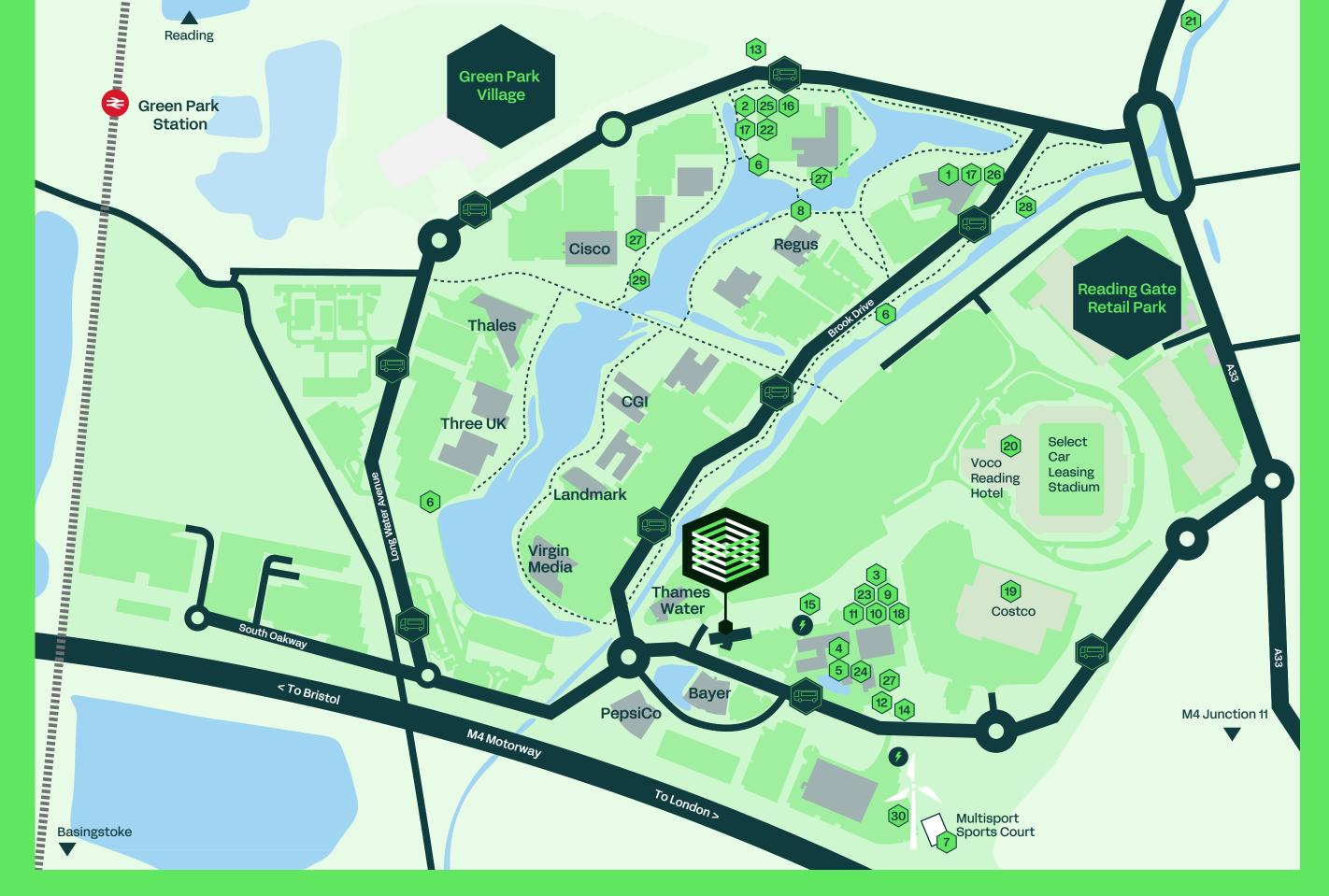
- 12 Green Park Cycle Hire Scheme
- 13 Greenwave Buses
- 14 Ecotricity Car Charger
- 15 Tesla Super Chargers

Retail / Leisure

- 16 Dry Cleaning
- 17 Green Park Car Valet Service
- 18 WHSmith Express
- 19 Costco Wholesale Supermarket
- 20 voco Reading Hotel
- 21 The Hilton Hotel
- 22 Conference Centre
- 23 The Mad House Play Party World
- 24 The Green Park Day Nursery

Nature / Outdoors

- 25 Fishing at Green Park
- 26 Bee Keeping
- 27 Herb Gardens
- 28 Biodiversity Area
- 29 Bird Hide
- 30 Green Park Wind Turbine



Wolf Italian Street Food



Nuffield Health



OXBO - Hilton Hotel



500 South Oak Way

Location / Connectivity

Move.

Within easy reach to the M4 Junction 11, and within walking distance of Reading Green Park station, getting around is easy, even if you're travelling by bike.

The park even has its own bus line, the Greenwave – the easiest way to get to and from Reading.

ading Green Park station





By Bike

Green Park has traffic free routes to Reading town centre, and is located on National Route number 23 – connecting to the network of cycle paths in and around Reading.



By Road

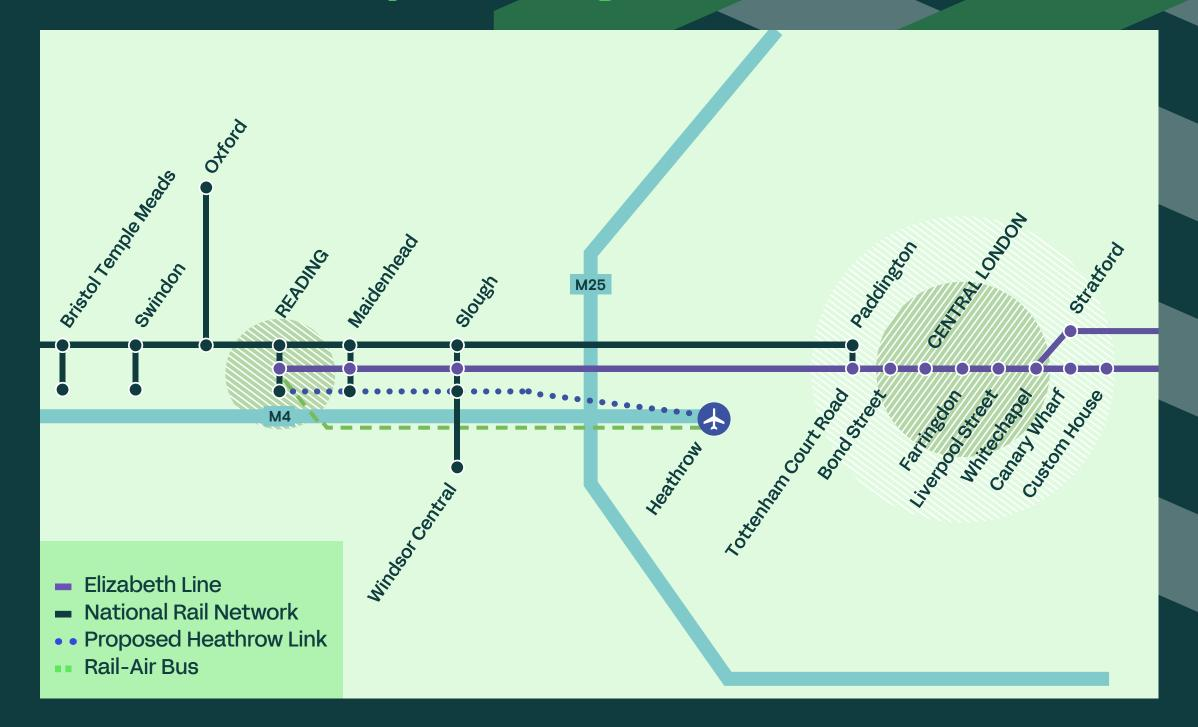
Green Park has direct access to the M4 at Junction 11, providing easy access to wider road network.



By Rail

Reading Green Park connects the park directly to Reading Station (national rail network and the Elizabeth Line).

Green Park connectivity from Reading mainline station



Key travel information



Heathrow Airport 30 mins drive via M4



Greenwave buses service every 12 mins



Reading centre approx 10 mins via Greenwave



Paddington station 25 mins from **Reading station**



London West End 53 mins from

500 South Oak Way

80

Further Information

Want to know more?

Terms

Upon application.

Viewings

Strictly through sole letting agents:



Charlie Benn

07563 383 443 charlie@hatch-re.com

Tom Fletcher

07752 127 413 tom@hatch-re.com

500southoakway.co.uk

Misrepresentations Act 1967: Whilst all the information is believed to be correct, neither the agents nor the client guarantee its accuracy nor is it intended to form any part of any contract. All areas quoted are approximate. February 2024.

Designed & Produced by Cre8te - 020 3468 5760 - cre8te.london

